

## Linx Constructions Pty Ltd

22-32 Park Ave, Waitara

## **Acoustic DA Assessment**

Author	Fu Siong Hie, B.Eng, MAAS Principal Consultant	
Document Reference:	SYD2021-1164-R001B	
Date	27/10/2021	
Comments:	Final	



## LINX CONSTRUCTIONS PTY LTD 22-32 PARK AVE, WAITARA - ACOUSTIC DA ASSESSMENT

SYD2021-1164-R001B 27/10/2021

Tá	able of Contents
1	Introduction3
2	Noise Criteria4
	2.1 Internal Noise Levels
	2.2 Sound Insulation Requirement (Part F5 NCC/BCA)5
	2.3 Noise Survey and Project Specific Limits
	2.3.1 Traffic Noise Levels7
	2.3.2 Project Noise Levels7
3	Assessment and Recommendations8
	3.1 Façade Glazing Requirements 8
	3.2 Building Façade Construction
	3.3 Mechanical Services
4	Conclusion9
Α	ppendix A – Acoustic Terminology10
Α	ppendix B – Architectural Drawings11
Α	ppendix C – Noise Logger Results12
Ir	ndex of Figures
Fi	gure 1 – Site Location, Nearest Residents and Noise Logger Position3
Ir	ndex of Tables
Ta	able 1— Recommended Internal Design Noise Levels (AS/NZS 2107)4
Ta	able 2 - NCC Part F5 Requirements (Class 2 or 3)5
Ta	able 3 – Measured Ambient and Traffic Noise and Levels, dBA7
Tá	able 4—Noise Survey Summary and Project Limits, dBA7
Tá	able 5 – Schedule of Window and Glazing (R <sub>w</sub> )8
Tá	able 6 – External Façade Construction (R <sub>w</sub> )8





#### 1 Introduction

The following report has been prepared by Acouras Consultancy on behalf of Linx Constructions Pty Ltd to assess the potential for noise impact associated with the 22-32 Park Ave, Waitara. The residential development will include:

- Two (2) levels of basement carpark.
- Residential apartment on ground to level 5.

The proposed residential development is surrounded by existing residential buildings and with Mark Taylor Oval located opposite. The site location is shown in Figure 1.



Figure 1 - Site Location, Nearest Residents and Noise Logger Position

# LINX CONSTRUCTIONS PTY LTD 22-32 PARK AVE, WAITARA - ACOUSTIC DA ASSESSMENT SYD2021-1164-R001B



27/10/2021

#### 2 Noise Criteria

The following standards and guidelines are applicable to this project:

- Hornsby Shire Council Development Control Plan (DCP) 2013.
- NCC/BCA Part F5.
- NSW EPA "Noise Guide for Local Government" (NGLG).
- Australian standard AS/NZS 2107-2016: Acoustics Recommended design sound levels and reverberation times for building interiors.
- Australian standard AS 1055.1-1997: Acoustics Description and measurement of environmental noise General procedures.

#### 2.1 Internal Noise Levels

For the residential development, the Hornsby Shire Council DCP has no specific acoustic requirements and therefore the Australian Standard AS 2107 – 2016 'Acoustic – Recommended Design Sound Levels and Reverberation Times for Building Interiors' provides the recommended design sound levels for different areas of occupancy in buildings. Table 1 presents the recommended internal design noise levels in accordance with AS 2107 – 2016.

Table 1— Recommended Internal Design Noise Levels (AS/NZS 2107)

Type of occupancy/activity	Design sound level (L Aeq,t ) range
Houses and apartments in suburban areas or near minor roads—	
Living areas	30 to 40
Sleeping areas (night time)	30 to 35
Work areas	35 to 40
Apartment common areas, corridors, lobbies (e.g. foyer, lift lobby)	45 to 50
Enclosed Carparks	< 65

## LINX CONSTRUCTIONS PTY LTD



### 22-32 PARK AVE, WAITARA - ACOUSTIC DA ASSESSMENT

SYD2021-1164-R001B 27/10/2021

### 2.2 Sound Insulation Requirement (Part F5 NCC/BCA)

For sound transmission and insulation between sole occupancy units (SOU) within the same development, walls and floors to be constructed in accordance with requirements of Part F5 of the Building Code of Australia (BCA). Sound insulation requirements are summarised in Table 2.

Table 2 - NCC Part F5 Requirements (Class 2 or 3)

Building Element	Minimum NCC Part F5 Requirements			
Sound Insulation Rating of Walls (Class 2 or 3)				
Walls between separate sole occupancy units.	Rw + Ctr 50 (airborne)			
Walls between wet areas (bathrooms, sanitary compartment, laundry or kitchen) and a habitable room (other than kitchen) in adjoining apartments.	Rw + Ctr 50 (airborne) & of discontinuous construction			
Walls between sole occupancy unit and stairway, public corridors, public lobby or the like or parts of a different classification.	Rw 50 (airborne)			
Walls between a plant room or lift shaft and a sole occupancy unit.	Rw 50 (airborne) & of discontinuous construction			
Sound Insulation Rating of Floors (Class 2 or 3)				
Floors between sole occupancy units or between a sole occupancy unit and plant room, lift shaft, stairway, public corridor, public lobby or the like.	Rw + Ctr 50 (airborne) & Ln,w + Cl < 62 (impact)			
Apartment Entry Doors (Class 2 or 3)				
A door incorporated in a wall that separates a sole- occupancy unit from a stairway, public corridor, public lobby or the like.	Rw 30 (airborne)			
Services (Class 2, 3 or 9c)				
If a storm water pipe, a duct, soil, waste or water supply pipe including a duct or pipe that is located in a wall or floor cavity serves or passes through more than one sole occupancy unit must be separated:				
if the adjacent room is a habitable room (other than a kitchen); or	Rw + Ctr 40			
if the room is a kitchen or non-habitable room	Rw + Ctr 25			

#### LINX CONSTRUCTIONS PTY LTD



#### 22-32 PARK AVE, WAITARA - ACOUSTIC DA ASSESSMENT

SYD2021-1164-R001B 27/10/2021

#### **Construction Deemed to Satisfy**

The forms of construction must be installed as follows:

- (a) Masonry—Units must be laid with all joints filled solid, including those between the masonry and any adjoining construction.
- (b) Concrete slabs—Joints between concrete slabs or panels and any adjoining construction must be filled solid.
- (c) Sheeting materials—
  - (i) if one layer is required on both sides of a wall, it must be fastened to the studs with joints staggered on opposite sides; and
  - (ii) if two layers are required, the second layer must be fastened over the first layer so that the joints do not coincide with those of the first layer; and
  - (iii) joints between sheets or between sheets and any adjoining construction must be taped and filled solid.
- (d) Timber or steel-framed construction—perimeter framing members must be securely fixed to the adjoining structure and—
  - (i) bedded in resilient compound; or
  - (ii) the joints must be caulked so that there are no voids between the framing members and the adjoining structure.

#### (e) Services—

- (i) Services must not be chased into concrete or masonry elements.
- (ii) A door or panel required to have a certain Rw + Ctr that provides access to a duct, pipe or other service must—
  - (A) not open into any habitable room (other than a kitchen); and
  - (B) be firmly fixed so as to overlap the frame or rebate of the frame by not less than 10 mm, be fitted with a sealing gasket along all edges and be constructed of
    - (aa) wood, particleboard or blockboard not less than 33 mm thick; or
    - (bb) compressed fibre reinforced cement sheeting not less than 9Â mm thick; or
    - (cc) other suitable material with a mass per unit area not less than 24.4 kg/m<sup>2</sup>
- (iii) A water supply pipe must—
  - (A) only be installed in the cavity of discontinuous construction; and
  - (B) in the case of a pipe that serves only one sole-occupancy unit, not be fixed to the wall leaf on the side adjoining any other sole-occupancy unit and have a clearance not less than 10 mm to the other wall leaf.
- (iv) Electrical outlets must be offset from each other—
  - (A) in masonry walling, not less than 100 mm; and
  - (B) in timber or steel framed walling, not less than 300 mm.

## LINX CONSTRUCTIONS PTY LTD 22-32 PARK AVE, WAITARA - ACOUSTIC DA ASSESSMENT



SYD2021-1164-R001B 27/10/2021

#### 2.3 Noise Survey and Project Specific Limits

An unattended noise survey was carried out at the site to measure the background and ambient noise levels. Noise monitoring was conducted between Wednesday 6<sup>th</sup> to Tuesday 12<sup>th</sup> October 2021. The monitor was positioned, as shown in Figure 1 at the front of house No.26 Park Ave.

Measurements were conducted using the following equipment:

- SVAN 977 Type 1 Real time Analyser/Noise Logger. Serial No. 34892.
- SVAN SV30A Type 1 Sound Level Calibrator. Serial No. 31830.

Noise monitoring was conducted in general accordance with Australian standard AS 1055.1-1997: Acoustics-Description and measurement of environmental noise-General procedures. The noise analyser was calibrated immediately before and after measurements were taken with no discernible differences between these two recorded levels. The sound analyser is Type 1 and complies with Australian standard AS1259.2: 1990. During the monitoring period any adverse weather condition have been excluded. The noise logger results are presented in Appendix C.

#### 2.3.1 Traffic Noise Levels

Table 3 presents a summary of the measured ambient noise level and traffic noise impacting the development.

Table 3 – Measured Ambient and Traffic Noise and Levels, dBA

Location	Period	Average L <sub>eq</sub>	Highest L <sub>eq</sub> 1hr
Park Ave	Day (07:00-22:00)	54	59
	Night (22:00-07:00)	46	54

#### 2.3.2 Project Noise Levels

Table 4 presents a summary of the measured background noise level and the allowable intrusive noise limit for this project in accordance with the EPA NGLG. For the purpose of the assessment, the background noise level has been determined using the RBL in accordance with the method given in the EPA INP.

Table 4—Noise Survey Summary and Project Limits, dBA

Time Period -	Existing Noise Levels		EPA NGLG
	L <sub>eq</sub> (period)	RBL	Noise Limits, Leq
Day	54	44	49
Evening	54	41	46
Night	46	37	42

During detailed design stage, the design and selection of the mechanical equipment required to service the proposed development will be required to achieve the DCP noise limits as presented in the table above.



#### 3 Assessment and Recommendations

#### 3.1 Façade Glazing Requirements

Acoustic glazing for the apartments are given in Table 5 are required to reduce noise impact on the internal occupants and should result in noise levels within such units in accordance with the Australian Standards (AS/NZS 2107).

Table 5 – Schedule of Window and Glazing (R<sub>w</sub>)

Level	Apartment	Space	Glazing Thickness	Minimum R <sub>w</sub> (Glazing+Frame)
All	All	Living & Bedrooms	6.38mm laminated	30

All other non-habitable spaces, such as bathrooms and laundries require minimum 6mm monolithic glass (Rw 28).

All Windows/doors should be well sealed (air tight) when closed with good acoustic seals around the top and bottom sliders. Mohair seals are not considered to be acoustic seals.

#### 3.2 Building Façade Construction

To provide sufficient acoustic attention of noise, the general external construction of the proposed building would need to be constructed as detailed in Table 6.

Table 6 – External Façade Construction (R<sub>w</sub>)

Building Element	Proposed Construction	Minimum R <sub>w</sub>
External Wall	Masonry or cavity brick	45
Roof and ceiling	Concrete with a plasterboard cavity ceiling	45

#### 3.3 Mechanical Services

At the DA stage, the design and selection of mechanical equipment has not been finalised. Following the DA approval of the proposed development, during the Construction Certification Stage a detail assessment of all mechanical plant and equipment will be conducted to ensure compliance with the EPA and DCP noise criteria. Typical acoustic measures may include the construction of acoustic barriers, enclosures, attenuators and/or acoustic louvres.





#### 4 Conclusion

An acoustic assessment of the proposed development has been carried out in accordance with the requirements of Hornsby Shire Council DCP, EPA and Australian Standards.

An environmental noise survey of the site has been conducted and the noise limiting criteria for mechanical plant/equipment noise emission has been determined based on the EPA NGLG. The limits are presented in Table 4.

Construction for glazing, external walls and the roof/ceiling systems have been provided to achieve the internal noise criteria and are detailed in Section 3.1 and Section 3.2 based on the impact of road traffic noise.

Providing the recommendations in this report are implemented, the noise from the proposed development is predicted to comply with acoustic requirements of the Hornsby Shire Council DCP, the EPA and relevant Australian standards.

# LINX CONSTRUCTIONS PTY LTD 22-32 PARK AVE, WAITARA - ACOUSTIC DA ASSESSMENT SYD2021-1164-R001B



27/10/2021

#### Appendix A – Acoustic Terminology

**Decibel, dB:** A dimensionless unit which denotes the ratio between two quantities that are proportional to power, energy or intensity. One of these quantities is a designated reference by which all other quantities of identical units are divided. The sound pressure level in decibels is equal to 10 times the logarithm (to the base 10) of the ratio between the pressure squared divided by the reference pressure squared. The reference pressure used in acoustics is 20 micro Pascals.

**A-WEIGHTING:** A measure of sound pressure level designed to reflect the response of the human ear, which does not respond equally to all frequencies. To describe sound in a manner representative of the human ear's response it is necessary to reduce the effects of the low and high frequencies with respect to medium frequencies. The resultant sound level is said to be A-weighted, and the units are in decibels (dBA). The A-weighted sound level is also called the noise level.

**Sound Pressure Level, L p (dB), of a sound:** 20 times the logarithm to the base 10 of the ratio of the r.m.s. sound pressure to the reference sound pressure of 20 micro Pascals. Sound pressure level is measured using a microphone and a sound level meter, and varies with distance from the source and the environment.

**Ambient Noise/Sound:** All noise level present in a given environment, usually being a composite of sounds from many sources far and near. Traffic, HVAC, masking sound or even low-level background music can contribute to ambient level of noise or sound.

**Percentile Level - L 90 , L 10 , etc:** A statistical measurement giving the sound pressure level which is exceeded for the given percentile of an observation period, e.g. L 90 is the level which is exceeded for 90% of a measurement period. L 90 is commonly referred to as the "background" sound level.

**Background Noise (L 90):** The sum total of all unwanted residual noise generated from all direct and reflected sound sources in a space that can represent an interface to, or interfere with good listening and speech intelligibility.

Rating Background Level – RBL: Method for determining the existing background noise level which involves calculating the tenth percentile from the L A90 measurements. This value gives the Assessment Background Noise Level (ABL). Rating Background Level is the median of the overall ABL.

**L AEQ,T**: Equivalent continuous A-weighted sound pressure level. The value of the A-weighted sound pressure level of a continuous steady sound that, within a measurement time interval T, has the same A-weighted sound energy as the actual time-varying sound.



## **Appendix B – Architectural Drawings**

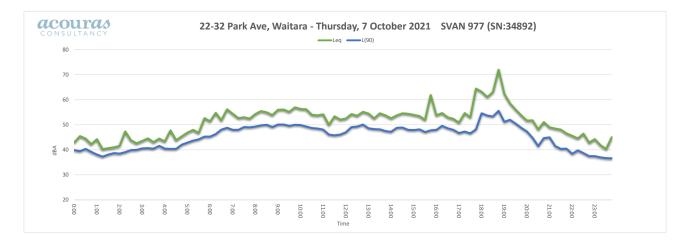
This assessment was based on the following architectural drawings provided by Aleksandar Projects.

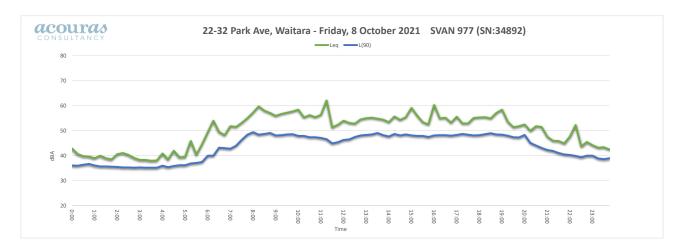
Drawing	Issue	Date	Description
DA00	D	29/09/21	Cover Page + Calculations
DA01	D	29/09/21	Context Plan
DA1A	D	29/09/21	Context Plan/Setbacks
DA02	D	29/09/21	Site Analysis + Demolition Plan
DA03	D	29/09/21	Basement 02 Plan
DA04	D	29/09/21	Basement 01 Plan
DA05	D	29/09/21	Level 01 Plan
DA06	D	29/09/21	Level L2 Plan
DA07	D	29/09/21	Level L3 Plan
DA08	D	29/09/21	Level L4 Plan
DA09	D	29/09/21	Level L5 Plan
DA10	D	29/09/21	Level Mezzanine
DA11	D	29/09/21	Roof Plan + Site Plan



### **Appendix C – Noise Logger Results**



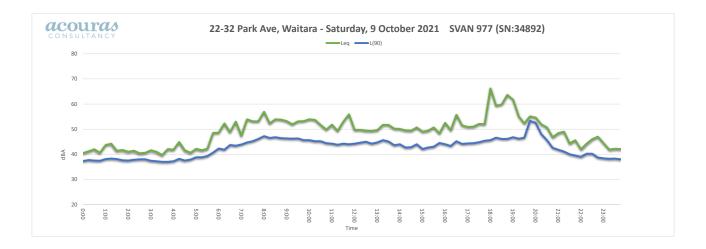


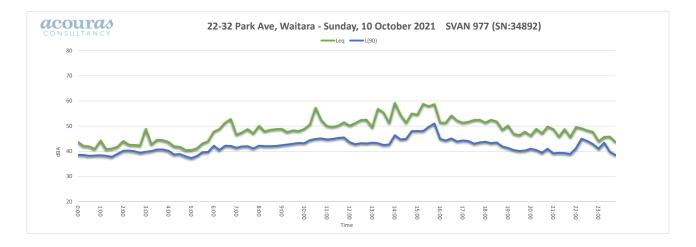




## LINX CONSTRUCTIONS PTY LTD 22-32 PARK AVE, WAITARA - ACOUSTIC DA ASSESSMENT

SYD2021-1164-R001B 27/10/2021









# LINX CONSTRUCTIONS PTY LTD 22-32 PARK AVE, WAITARA - ACOUSTIC DA ASSESSMENT SYD2021-1164-R001B

27/10/2021

